

"ATTENTION"

This Mounted Resistance is exclusive to the model Super Ducha 3T Fame (3 temperatures). Not used for other types of Duchas.

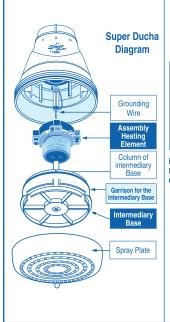
"SUPER FITTING SYSTEM"

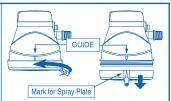
See how easy is to change the element. It is not necessary to remove the Super Ducha from the hydraulic connection.

Important for your safety

Before starting the replacement of the element, **switch off the main electrical switch** or the insulating switch of the electrical circuit of the Super Ducha 3T.

Close the stop-tap of the pipe where the device is installed.





Hold firmly the Super Ducha head and remove the spray plate rotating it to the anti-clockwise direction: Until the mark of Spray Plate be aligned with the Guide.

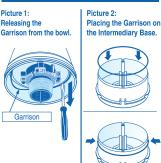
Observe on the picture, that in the remotion moment, water will come out with the spray plate.

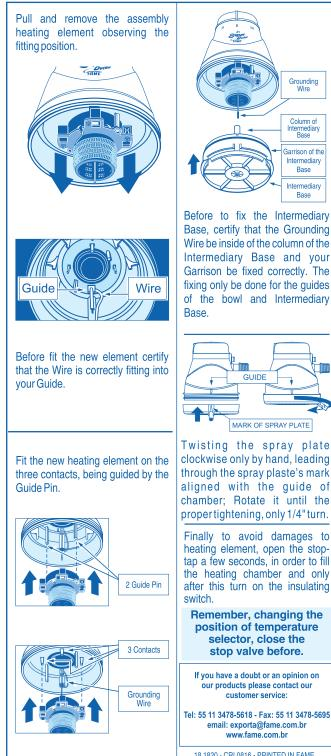


It is necessary remove the irtermediary Base to access the element;

To do this use acrewdriver between the bown and the Intermediary Base to have access by one of five openings and do a pull moviment. In this operation the Intermediary Base come off with water.

In case of the Garrison remains fixed on the bown, with a screwdriver release it. (Picture1) and place it into the dorm area of the Intermediary Base (Picture2).





18.1820 - CRI 0816 - PRINTED IN FAME